# **ADVANTEST**

### U3751 Spectrum Analyzer

Compact Size and High Performance

An 8 GHz Spectrum Analyzer Based on a New Concept

- Frequency range: 9 kHz to 8 GHz
- High throughput, twice as fast as our conventional models
- High accuracy: ±0.8 dB between 10 MHz and 3.1 GHz
- Standard configuration includes: 10 MHz to 8 GHz pre-amplifier Two-channel USB interface LAN port



# 113751

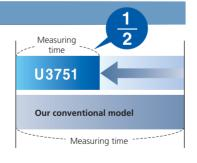


# Compact, Quality



#### **High Throughput**

Conventional system throughput time of 875 ms is reduced by more 60%\*1 to 350 ms in the U3751 (on GPIB)\*2. This increased speed helps greatly to reduce test costs on production lines and other facilities.



# **Higher Overall Amplitude Accuracy**

With a digital IF section and ADVANTEST's original circuit technologies, the U3751 provides remarkably high overall amplitude accuracy:



#### **High Speed Calibration**

Calibration is an essential requirement for improved accuracy of measurement data. With the latest techniques in circuit integration, the U3751 requires less calibration time and fewer calibration steps.

#### PASS/FAIL Judgment

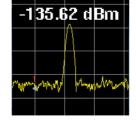
Upper limits and lower limits can be set for limit lines on the U3751 screen, thereby enabling the discriminator to make PASS/FAIL judgments on trace data.

# And Mobility



# **Highly Sensitive Measurement**

In its standard configuration, the U3751 has a built-in pre-amplifier for boosting the signal level to a maximum of 8 GHz. This helps in analysis of faint signals of 5 GHz or more, such as those in wireless LAN, ETC, or similar systems.



#### Noise level:

-135 dBm at 5 GHz, typ. (Pre-Amp. ON)

#### Five-Minute Warm-Up

The U3751 can warm up within five minutes. It requires less time to reach its operating temperature and can quickly be prepared for highly accurate measurement.



Time

#### Operating Time of 2.5 Hours\*3 with the Battery Pack

The U3751 supports three types of power: AC (100 V/200 V), DC (+11 V to +17 V), and power from a battery pack. The battery pack can be detached and easily replaced with a spare.

- \*1: Comparison with our conventional models
- \*2: In a sample setup where channel power measurement results are transferred with certain frequency and span settings specified
- \*3: Typical value at room temperature and without any option attached

#### USB Interface Included in the Standard Configuration

A screenshot can be saved to a USB memory device by simply specifying USB as the COPY device using soft keys. The U3751 supports the BMP and PNG formats for saving data. This feature enables measurement data to be gathered and pasted into reports in a PC environment. (USB version 1.1 is supported.)

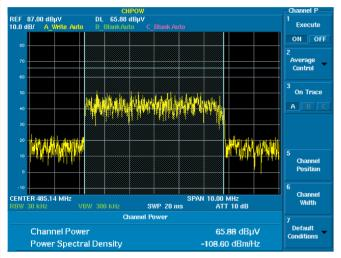
# **Functions for Full-Fledged Analysis**

The U3751 is a complete spectrum analyzer containing all of our high-frequency measuring technologies. It combines the analysis functions of a full-featured spectrum analyzer with ease of operation. The U3751 can handle all kinds of measurement demands on its own.



#### **RMS Detection Supported**

For more accurate power measurement of broadband modulation, the U3751 supports RMS detection as well as conventional sample detection. With RMS detection and digital IF technology, the U3751 is a portable spectrum analyzer capable of highly accurate power measurement.



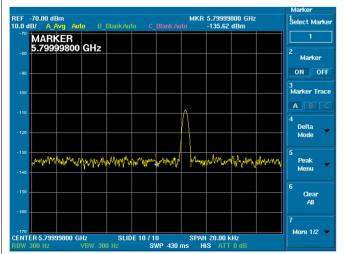
ISDB-T channel power measurement sample

# 3 High Sensitivity

#### **Pre-Amplifier for Signal Boosts up to 8 GHz**

The U3751 includes a pre-amplifier for boosting the signal level to a maximum of 8 GHz, enabling highly sensitive measurement.

Noise level: -135 dBm at 5 GHz typ. (Pre-Amp. ON)

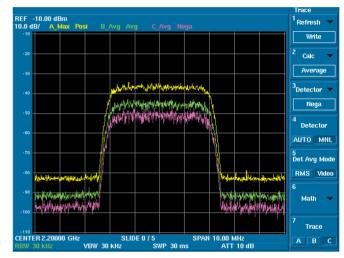


Measurement sample of a faint 5.8 GHz signal

# <sup>3</sup>Detector Average

#### **Three-Trace Independent Detection**

The U3751 has a function for displaying three independent traces performed simultaneously and a variety of wave-detection modes (RMS, peak, sample, et al.). The combination of the function and the calculation methods listed above facilitates such tasks as antenna adjustments.

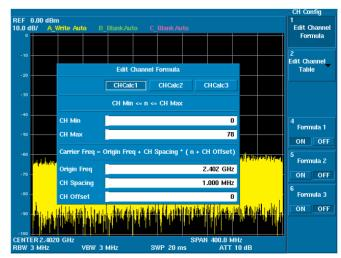


Sample of simultaneous Posi/RMS/Sample traces

#### 6 Channel Input

#### **Channel Setting Function**

The channel setting function is useful for measuring telecommunication and broadcast channels over radio waves. The U3751 has two types of channel setting methods: calculation and table. The channel setting function can handle differences among broadcast channels in various countries.



Bluetooth channel measurement sample

### Various Measurement Functions

#### Marker functions:

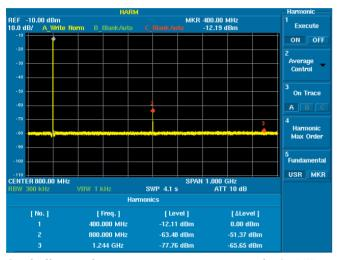
Multi-marker (10 markers)/delta marker/peak search **Different types of detectors:** 

Normal, Posi, Nega, Sample, RMS



#### **Harmonics Measurement Function**

The harmonics measurement function of the U3751 is suitable for high-frequency testing of radio devices. With input of the frequency of a fundamental wave or setting of a marker, the U3751 can easily be used to make a high-frequency measurement.

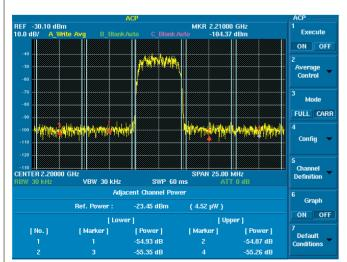


Sample of harmonic distortion measurement on a transmitter with a 400 MHz bandwidth

### 5 ACP ▼

#### **ACP Measurement Function**

This function measures ratios between carrier power and adjacent channel power. Up to five adjacent channels can be specified, and channel bands can be specified.



3GPP ACLR measurement sample

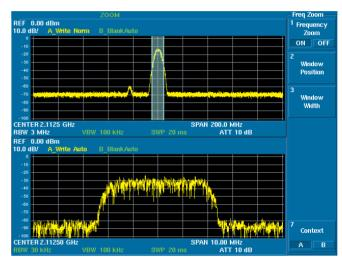
#### Other measurement functions:

Channel power, Total power, Average power, OBW, ACP, Spectrum emission mask, Spurious measurement, Noise-Hz conversion, frequency counter, and more

#### 3 Freq Zoom

#### **Zoom Functions**

A window and F-F mode are used for easy analysis of a specific signal from a broadband measurement. RBW settings can be changed, so broadband and narrowband analyses of measured signals can be performed quickly. In addition, F-T mode, T-T mode, and other types of signal analysis are available.

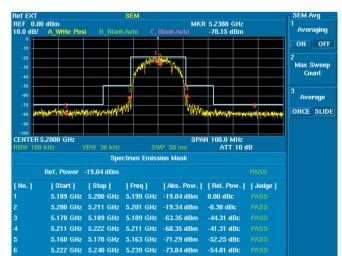


Dual-window broadband and narrowband measurement sample

#### 6 Spectrum Emission

#### **Spectrum Emission Mask Function**

PASS/FAIL judgment made with spectrum masks or limit lines is a good way to increase productivity in the production of digital appliances. The Spectrum Emission Mask (SEM) function facilitates measurement of licensed radio waves on wireless LANs and other media.



IEEE802.11b S.E.M measurement sample

#### **Specifications**

#### Frequency

9 kHz to 8 GHz Frequency range:

9 kHz to 3.1 GHz (Band 0) Frequency band: 3.0 to 8 GHz (Band 1) Preamplifier: 10 MHz to 8 GHz

Frequency reference

2 x 10<sup>-6</sup>/year Aging: 2.5 x 10<sup>-6</sup> (0 to 50°C) Temperature stability:

Frequency counter

Resolution: 1 Hz to 1 kHz

(RBW: <100 kHz, input signal level: >-50 dBm,

CW and single signal)

Frequency stability

Frequency span

Residual FM (zero span): <60 Hz p-p/100 ms

(internal frequency reference)

Range: Accuracy:

0, 10 kHz to Full <±1% of Span Spectrum purity: -85 dBc/Hz, offset: 10 kHz; span: <200 kHz

Resolution bandwidth

300 Hz to 3 MHz (1-3 steps) RBW accuracy: ±12%

Video bandwidth range: 10 Hz to 3 MHz (1-3 steps)

Sweep

Sweep time Sweep time:

20 ms to 1000 s (spectrum mode)

50 μs to 1000 s (zero span) Accuracy: <±2% (zero span)

Sweep mode: REPEAT, SINGLE Trigger Free, Video, EXT, IF Source:

**Amplitude range** 

Measurement range: Noise to +30 dBm

Input attenuator: ≥10 dB Maximum input level: +30 dBm (preamplifier off) +13 dBm (preamplifier on)

±15 VDC max

Input attenuator range: 0 to 50 dB by 10 dB steps Display range: 100, 50, 20, 10, 5 dB, Linear

Unit: dBm, dBmV, dBuV, dBuVemf, dBpW, W, V

-140 to 40 dBm Reference level range:

Detector: Normal, Posi-peak, Nega-peak, Sample, RMS

**Amplitude accuracy** 

Calibration signal

Frequency: 20 MHz -20 dBm Level: Accuracy: +0 3 dB

Scale fidelity

±0.5 dB/10 dB Loa: ±0.5 dB/80 dB

±0.2 dB/1 dB

Level measurement accuracy: After Cal., preamplifier: off;

temperature range: 20 to 30°C; input attenuator: 10 dB; REF: 0 dBm; and input signal level: -10 to -50 dBm

±1.5 dB (9 kHz to 10 MHz) ±0.8 dB (10 MHz to 3.1 GHz) ±1.0 dB (3.1 to 8 GHz)

# **U3751 Web Demonstration**

More detailed information on the U3751 spectrum analyzer and its features is available on the Internet. Access the URL below to read it.

http://green.advantest.co.jp/techinfo e/www e/ demonstration e/U3751/index.html

**Dynamic range** 

Displayed average noise level: Frequency: 10 MHz to 8 GHz;

Ref. level: <-45 dBm; RBW: 300 Hz

Band 0, preamplifier: off: -118 dBm + 2 f (GHz) dB Band 1, preamplifier: off: -117 dBm + 1 f (GHz) dB Band 0, preamplifier: on: -133 dBm + 3 f (GHz) dB -134 dBm + 1.3 f (GHz) dB Band 1, preamplifier: on: Gain compression (1 dB): Frequency: 10 MHz to 8 GHz

Preamplifier: off: >-8 dBm Preamplifier: on: >-25 dBm

<-70 dBc (preamplifier: off; Second harmonic distortion:

mixer level: -40 dBm; frequency: >200 MHz)

<-75 dBc typ. (preamplifier: off;

mixer level: -30 dBm; frequency: >300 MHz) -50 dBc (frequency: 10 MHz to 8 GHz;

preamplifier: off; mixer level: -20 dBm; 2-signal separation: 200 kHz)

Image/Multiple/ Out-of-band response:

Third order intermodulation:

<60 dBc (image suppression: ON) Residual responses: <-80 dBm (frequency: 10 MHz to 8 GHz;

preamplifier: off)

Inputs/Outputs

RF Input N type female Connector: Impedance: 50 $\Omega$  (nominal)

VSWR: <1.7: 1 (<3.0 GHz), input attenuator: >10 dB <2.0: 1 (>3.0 GHz), input attenuator: >10 dB

Calibration output Connector: **BNC** female Impedance: 50 $\Omega$  (nominal) 20 MHz Frequency: -20 dBm

Level: Frequency reference input

Connector: **BNC** female Impedance: 50 $\Omega$  (nominal)

Frequency [MHz]: 1, 1.544, 2.048, 5, 10, 12.8, 13, 13.824, 14.4, 15.36, 15.4, 16.8, 19.2, 19.44, 19.6608,

19.68, 19.8, 20, 26

0 to +16 dBm External trigger input

Connector: **BNC** female

Impedance: 10 k $\Omega$  (nominal), DC coupled 0 to +5 V

Trigger level: 21.4 MHz IF Output

Connector: **RNC** female Impedance: 50 $\Omega$  (nominal)

Level: Approx. mixer input level: +10 dB (at 20 MHz)

Antonbauer QR mount

**Battery mount** Connector:

Level:

External DC input Connector XLR-4 Voltage range: +11 to +17 V

IEEE-488 bus connector GPIB: USB:

USB1.1

Video output Connector: D-sub 15-pin female LAN Connector: RJ45 type, 10/100 base -T

**General specifications** 

Operating environment range

Temperature: 0 to +50°C Humidity:

Relative humidity: 85% or less

(without condencation)

Storage environment range:

-20 to +60°C, Relative humidity: 85% or less

Automatic switching to 100 VAC or 200 VAC AC power input: 100 VAC: 100 to 120 VAC, 50/60 Hz

200 VAC: 200 to 240 VAC, 50/60 Hz

DC power input: DC: +11 to +17 V Power consumption:

100 VA or less (A.C. operation) 70 W or less (D.C. operation)

5.6 kg or less (without option) Mass: approx. 308 (W) x 175 (H) x 209 (D) mm Dimensions:

(without protrusion)

approx. 337 (W) x 190 (H) x 307 (D) mm (with handles, feet, and protectors)

#### Option 20 High stability frequency reference

Reference frequency stability


Aging: ±2 x 10 \*/day ±1 x 10 \*/year Warm-up drift (nominal): ±5 x 10 \*

(+25°C, 10 min. after turning the power on) Temperature drift:  $\pm 5 \times 10^{8}$  (0 to +40°C, with reference to 25°C)

Bluetooth is a trademark owned by Bluetooth SIG, Inc., U. S. A.

Please be sure to read the product manual thoroughly before using the products. Specifications may change without notification.

Ordering information	
Main unit	
Spectrum analyzer:	U3751
Accessories	
Power cable:	A01412
Input cable:	A01037-0300
N-BNC adapter:	JUG-201A/U
Ferrite core:	ESD-SR-120
Option	
High-stability frequency reference crystal:	OPT.20
Tracking generator:	OPT.74
Accessories (optional)	
Battery pack:	A870008
Charger:	A870009
75Ω impedance converter:	ZT-130NC
DC power cable:	A114020
Carrying case:	A129001
Transit case:	A129002



# **ADVANTEST**

#### ADVANTEST CORPORATION

Shin-Marunouchi Center Building, 1-6-2 Marunouchi, Chiyoda-ku, Tokyo 100-0005, Japan Tel: +81-3-3214-7500 http://www.advantest.co.jp

#### Korea:

Advantest Korea Co., Ltd. 22BF, Kyobo KangNam Tower, 1303-22, Seocho-Dong, Seocho-Ku, Seoul #137-070, Korea Tel: +82-2-532-7071

Fax: +82-2-532-7132

#### China

Advantest (Suzhou) Co., Ltd.
Shanghai Branch Office
5F, No.46 Building, No.555, Gui
Ping Road, Caohejing Hi-Tech
Area, Shanghai, China 200233
Tel: +86-21-6485-2725
Fax: +86-21-6485-2726

Beijing Branch Office 406/F, Ying Building, Quantum Plaza, No. 23 Zhi Chun Road, Hai Dian District, Beijing, China 100083 Tel: +86-10-8235-3377 Fax: +86-10-8235-6717

#### Taiwan:

Advantest Taiwan Inc.
No.1 Alley 17, Lane 62,
Chung-Ho Street, Chu-Pei City,
Hsin Chu Hsien, Taiwan R.O.C
Tel: +886-3-5532111
Fax: +886-3-5541168

Singapore, Malaysia, Thailand, Indonesia, Philippines, Vietnam:

Advantest (Singapore) Pte. Ltd. 438A Alexandra Road, #08-03/06 Alexandra Technopark Singapore 119967 Tel: +65-6274-3100 Fax: +65-6274-4055 North America, Canada, Mexico: Advantest America, Inc. New Jersey Office 258 Fernwood Avenue Edison, NJ 08837, U.S.A. Tel: +1-732-346-2600 Fax: +1-732-346-2610 http://www.advantest.com/ instruments

#### Europe:

ROHDE & SCHWARZ Europe GmbH Mühldorfstraße 15 D-81671 München, Germany (P.O.B. 80 14 60 D-81614 München, Germany) Tel: +49-89-4129-13711 Fax: +49-89-4129-13723